

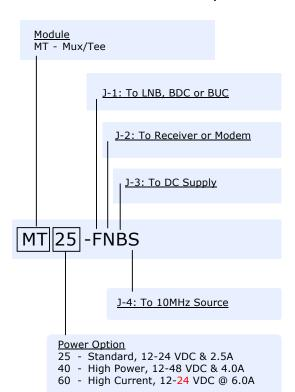
System Interface Product

Bias Tee Multiplexer (Mux/Tee)



10MHz Multiplexer and Bias Tee in one package

How to order an Orbital Mux/Tee



Connectors available:

J1, J2: L-Band: To LNB/BUC & Receiver/Modem

F - F, 75Ω

S - SMA, 50Ω

 $N - N, 50\Omega$

J3: DC Supply B - BNC (preferred)

T - TNC

N - N

ft - Feedthrough

S - SMA

J4: 10MHz

S - SMA (recommended)

B - BNC T - TNC

N - N

BNC-to-pigtail adapters and BNC-to-binding post adapters sold separately. See SIP price list for part number and price.

Orbital Design:

Orbital Research introduces a System Interface Product (SIP) that can be used as 6 different products. The Mux/Tee can be used as a Bias Tee, Diplexer or Mux/Tee to inject DC and/or 10MHz into the L-Band signal. But it can also be installed backwards to strip out DC, 10MHz or both. So it effectively is 6 products in one.

Orbital Features:

Warranty: 3 years, repair or replace defective product

Specifications

- · Highpass filtered L band: rolloff below 900MHz, flat 950 thru 2100MHz Assures DC block to Rx port and 10 MHz port
- Filtered 10MHz
- DC: 2.5A (12 to 24V) standard; 4.0A (12 to 48V) high power; 6.0A (12 to 24V) high current
- Any combination of 50Ω and 75Ω in/out Impedance transforms, (eg. $75\Omega \text{ J-1 to } 50\Omega \text{ J-2}$)
- Very high Rx port to 10MHz port isolation, no leakage back to rx
- Will not degrade phase noise performance
- · Exceptionally low insertion loss

Functional

- · Will operate with LNBs, BDCs, VSATs, BUCs, and Modems
- Will operate in S-Band with 0.7 dB insertion loss (max) and in C-Band (3.4 to 4.2 GHz) with 1.0 dB insertion loss (max)
- Has flexible sealant on lid-to-case interface; Connectors are O ring sealed. When properly sealing connectors with butyl tape, the Mux/Tee is ready for outdoor, weather resistant operation.
- Will not cause loss of lock
- Will not impair bit error rate

Structural

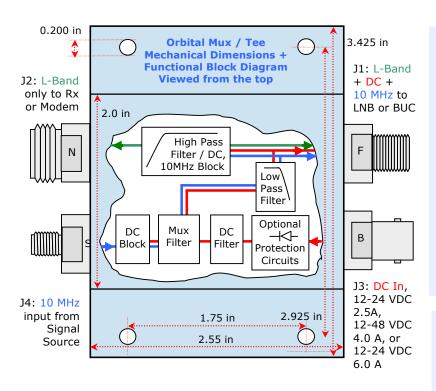
- Machined from solid aluminum block for strength, stability and endurance
- · Anodized blue finish for corrosion and scratch protection, and excellent RF shielding/grounding
- Labels are laser etched for durability
- RoHS & REACH compliant

Doug Macdonald Tel: (647) 992-1210 doug.macdonald@orbitalresearch.net

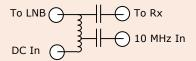
> David Zuvic Tel: (604) 856-0305, dzuvic@orbitalresearch.net

www.orbitalresearch.net

System Interface Product: MT25/40/60 - Mux Tee Specifications



Standard Mux/Tees are not designed for Satellite applications. They are very simple circuits.



Orbital's Mux/Tee is designed specifically for sensitive Satellite applications. We filter and condition the line between LNB and receiver so your equipment works as it should (as shown in the diagram at the top). The 10MHz goes only to the LNB and is highly isolated from the receiver. Any DC or 10MHz coming from the modem (J-2) is blocked. This ensures that there's no mixing of DC or 10 MHz between the modem and J-3 or J-4.

Each connector type has an impedance of either 50 or 75 ohms. Orbital uses 1 of 4 distinct boards to achieve the appropriate impedance transform between the LNB/BUC interface and Rx/Modem interface:

V1 - 50Ω to LNB/BUC, 50Ω to Rx/modem V2 - 75Ω to LNB/BUC, 50Ω to Rx/modem V3 - 75Ω to LNB/BUC, 75Ω to Rx/modem V4 - 50Ω to LNB/BUC, 75Ω to Rx/modem

Electrical Specifications

L Band

Bandpass: 900 to 2100 MHz
Thru Loss: 0.5 dB max
Return Loss: 20 dB min
Ripple: ±0.3 dB max
Input VSWR: 1.3:1 max
Output VSWR: 1.3:1 max

10 MHz

Passband: 1-100 MHz (3 dB down) Thru Loss: 0.3 dB 10 MHz to LNB port

maximum

Isolation: >90 dB 10 MHz to Rx port

DC

Filtering: Hash filter, low pass filter Resistance: 0.132 ohms (average)

Mechanical Specifications

Measurements: Tolerance \pm .005 in. Size (case): 3.425l x 2.55w x 0.88h in. Size (with conn): 3.425l x 3.8w x 0.88h in.

Weight: 5 oz

Paint / Colour: Blue Anodyzed finish

MIL-STD-595

Mounting holes: 0.200" (5mm)

Accepts standard rackmounting screws:

10/32 or 10/34

RoHs & REACH Compliant

Environmental Specifications

Operating Temp: -40 to +60° Celsius
Relative Humidity: Up to 100%
condensation and frost
>125,000 hours

Power Specifications

Input DC Voltage: Passive Device. No power required

Power Capacity: 12 to 24 VDC - 2.5A, 12 to 48 VDC - 4.0A, or 12 to 24 VDC - 6.0A

Switching Power Supply (not included with Mux/Tee)

See: PS1 brochure for North America PS2 brochure for Global

Orbital Research Ltd. designs and builds products for satellite communications applications. Orbital website: www.orbitalresearch.net. Copyright © 2016 Genie in the Bottle Enterprises Inc. All rights reserved. Specifications subject to change without notice.

Orbital Research Ltd., 14239 Marine Drive White Rock, BC Canada V4B 1A9